

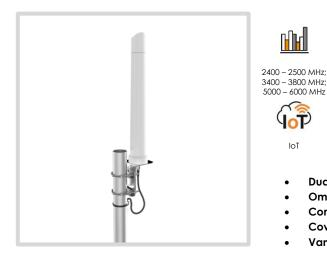
MNI-296



ANTENNAS | OMNI-296 SERIES

OMNI-DIRECTIONAL, DUAL-BAND WI-FI ANTENNA

2400 - 2500 MHz, 3400 - 3800 MHz & 5000 - 6000 MHz, 7.5 dBi





loT



7.5 dBi

M2M

Machine



x Mb/s

IP 65



Directional

-40°C to +70°C Fire Resistant



2.4 - 2.5 GHz

5.0 - 6.0 GHz







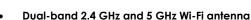






70 ш





- Omni-directional antenna with medium gain
- Complaint with IEEE 802.11b/g/n and 802.11ac wireless standard
- Covers the 3.5 GHz CBRS band for future 5G applications
- Vandal and water-resistant enclosure (IP 65)

Product Overview

The OMNI-296 antenna is a dual-band Wi-Fi omni-directional antenna, developed by Poynting Antennas. The antenna can connect to any Wi-Fi access point whether it is older Wi-Fi technology or new dual band Wi-Fi technology. The antenna can therefore be used to resolve channel saturation and provide the ultimate in Wi-Fi performance and flexibility. This means that the antenna can also be used for point to point links where there is abundance of RF noise and cluttered environments.

The antenna operates in the two Wi-Fi frequency bands (2.4 GHz and 5 GHz), offering excellent utilization of the radio spectrum. The antenna has a maximum gain of 6dBi in the 2.4GHz band and 7.5dBi in the 5GHz band, which offers the best performance with reliable connections. The antenna also covers the 3.5 GHz CBRS band, which will be used for future 5G technologies with a peak gain of 7dBi. The housing is made of ABS which is a high impact resistant plastic and is also resistant to acids and other chemicals that may occur in industrial plants. The antenna has an N-Type female connector at its base which can be connected to a cable of the desired type and length.

Features

- Dual-band Wi-Fi antenna for 2.4 GHz and 5 GHz
- Medium gain omni-directional antenna
- Covers 3.5 GHz CBRS band for future 5G applications
- Robust and weather resistant
- Lightweight design

Application Areas

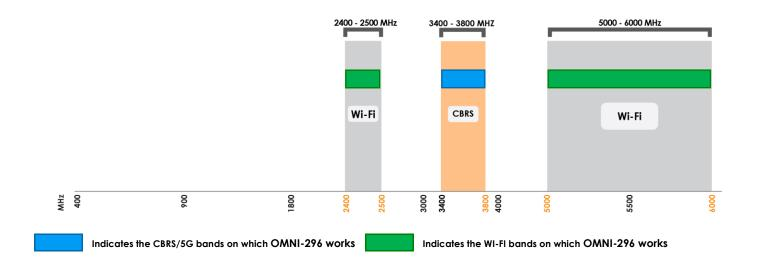
- Small business
- Building sites and open cast mines
- Production facilities and factories
- M2M and IoT applications
- Areas with large amounts of machinery (cluttered environments)





Frequency Bands

The OMNI-296 is an omni-directional antenna that works from 2400 – 2500 MHz \mid 3400 – 3800 MHz \mid 5000 – 6000 MHz



Antenna Overview

	Wi Fi
Ports	1
SISO / MIMO	SISO
Frequency Bands	2400 – 2500 MHz,
	3400 – 3800 MHz
	5000 – 6000 MHz
olarisation	Linear Vertical
eak Gain	7.5 dBi
Coax Cable Type	N/A
Coax Cable Length	N/A
Connector Type	N-Type (F)



Electrical Specifications

2400 – 2500 MHz Frequency bands:

3400 - 3800 MHz

5000 - 6000 MHz 6 dBi @ 2400-2500 MHz

Gain (max): 7 dBi @ 3400-3800 MHZ

7.5 dBi @ 5000-6000 MHz

VSWR: <2.5:1

Feed power handling: 10 W

50 Ohm (nominal) Input impedance:

Polarisation: Linear Vertical

DC short: Yes

Product Box Contents

Antenna: A-OMNI-0296-V1

Mounting bracket: Pole up to 50mm diameter wall

and Pole mount stainless steel bracket

Ordering Information

Commercial name: OMNI-296-V1

Order product code: A-OMNI-0296-V1

EAN number: 0707273469694 **Mechanical Specifications**

Product dimensions 485 mm x Ø71 mm (excl. bracket)

Packaged dimensions: 510 mm x 95 mm x 95 mm

Weiaht: 0.75 ka

Packaged weight: 0.91 kg

Radome material: ABS (Halogen Free)

Radome colour: Pantone - Cool Gray (1c)

Mounting Type: Pole and Wall

Environmental Specifications, Certification & Approvals

Wind Survival: ≤190 km/h

Temperature Range (Operating): -40°C to +70°C

Environmental Conditions: Outdoor/Indoor

Water ingress protection ratio/standard: IP 65

MIL-STD 810F/ASTM B117 Salt Spray:

Operating Relative Humidity: Up to 98%

Storage Humidity: 5% to 95% - non-condensing

Storage Temperature: -40°C to +70°C

Enclosure Flammability Rating: UL 94-HB

Impact resistance: IK 08

Product Safety & Complies with CE and RoHS standards **Environmental:**



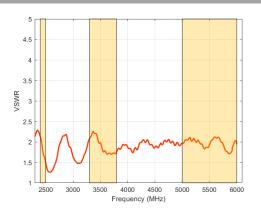






Antenna Performance Plots

VSWR

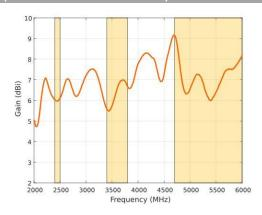


Voltage Standing Wave Ratio (VSWR)

VSWR is a measure of how efficiently radio-frequency power is transmitted from a power source, through a transmission line, into a load. In an ideal system, 100% of the energy is transmitted which corresponds to a VSWR of 1:1.

The OMNI-296 delivers superior performance across all bands with a VSWR of 2.5:1 or better.

GAIN (EXCLUDING CABLE LOSS)



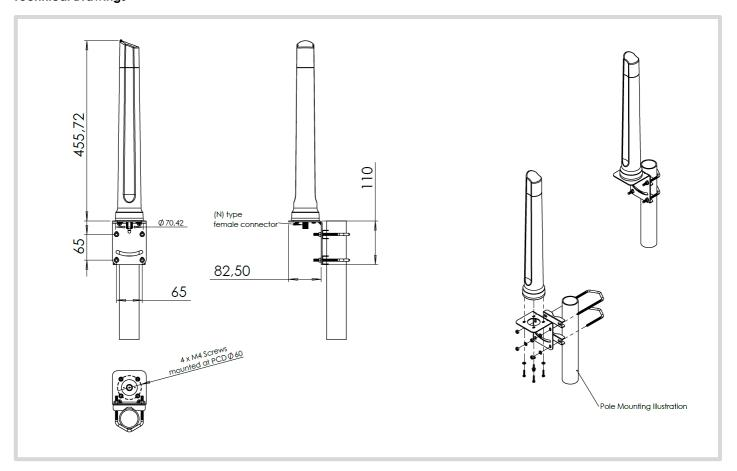
Gain* in dBi

7.5 dBi is the peak gain across all bands from 2400 - 6000 MHz

Gain @ 2400 – 2500 MHz: 6 dBi Gain @ 3400 – 3800 MHz: 7 dBi Gain @ 5000 – 6000 MHz: 7.5 dBi

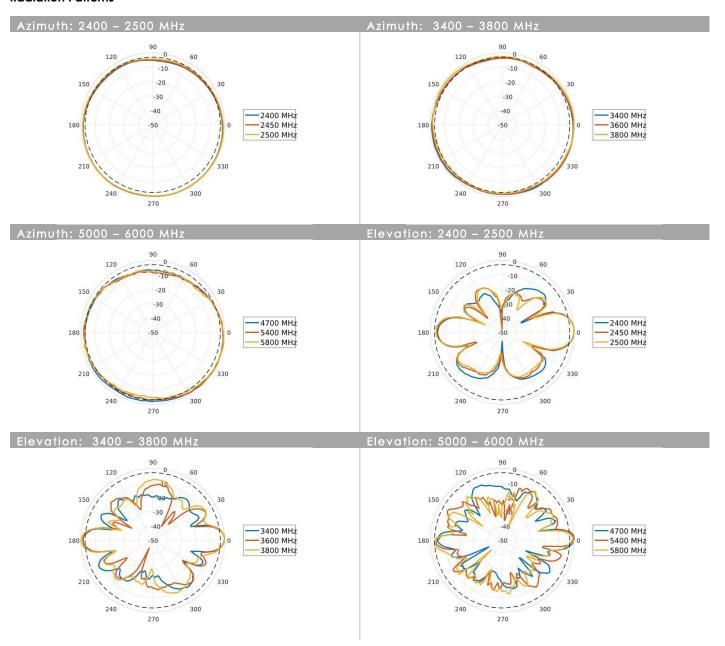
*Antenna gain measured with polarisation aligned standard antenna

Technical Drawings



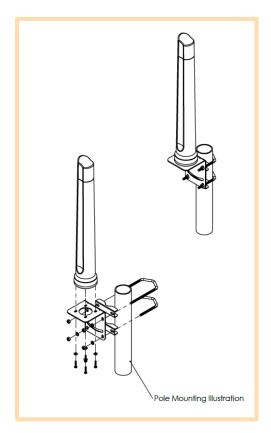


Radiation Patterns



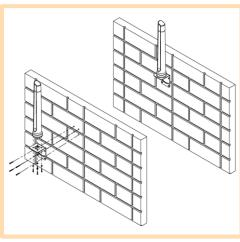


Mounting Options



Pole Mount

Pole/Wall Mounting bracket (included)



Wall Mount

Pole/Wall Mounting bracket (included)



Additional Accessories

Extension Cables: Up to 15m HDF 195 Various connectors available Installation poles and brackets available

See accessories technical specifications on www.poynting.tech



Contact Poynting

Poynting Antennas (Pty) Ltd - Head Office
Unit 4, N1 Industrial Park

Landmarks Avenue, Samrand, 0157 South Africa

Phone: +27 (0) 12 657 0050 **E-mail:** sales@poynting.co.za

Poynting Europe

Regus Business Center Neue Messe Riem Kronstadter Straße 4 81677 München Germany

Phone: +49 89 208026538

E-mail: sales-europe@poynting.tech